WASHERS

Domed Washer



Physical Properties

Technical Data	4.5	5.0
Length, mm	125	125
Width, mm	125	125
Thickness, mm	4.5	5.0


Hole size 36, 38, 42, 44, 48 mm

Features

- Bolts are compatible with Domed Washers fitted with matching seats
- Domed Washers are complimentary to the seat and overcome the problems of surface angularity. This allows the development of a good torque tension ratio
- The Domed Washer and seat assembly provides up to 18° angle of tilt.

Packaging

• Domed Washers are bundled with bars or palletised.



Ribbed Dome Washer

Features

- Rib Washer 18.5 19 mm and 22.5 - 27.5 mm centre holes
- Yielding Washer Dog Ear



300 x 300mm Flat Washer with central dome

• Flat dome washer with 36, 38, 44 and 48mm centre hole.

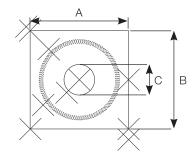


WASHERS

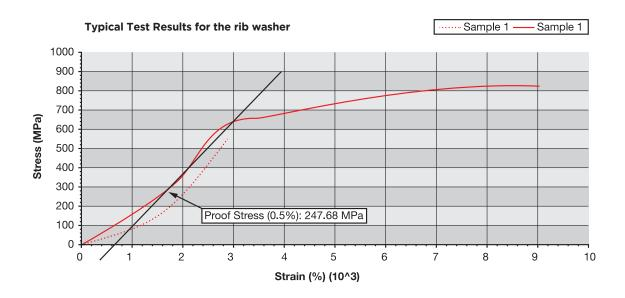
Flat Washer

Flat Plates for general use

Technical Data		
A x B, mm	100 x 100	
Thickness, mm	5.0	
C, mm	18.5 - 19	



Extensive testing of high quality washers



GROUTING RODS

Grouting Rods

Bar Type: Rebar

Diameter, mm	Length, m
12	1.2 - 3.4
14	1.2 - 3.4
16	1.2 - 3.4



STRAPS

Osro Straps

Bar Type: Round Steel

Diameter, mm	Length, m	Width, m
Horizontal Bars 6 - 10	1 - 6	0.25 - 1
Strapping Bars 5.5	1 - 6	0.25 - 1



W Straps

Steel, mm	Length, m	Width, mm	Multi-hole
1.6	1.2 - 4.0	250 - 500	500mm Apart



COUPLERS

Couplers

For 20mm and 25mm bar

Technical Data	20mm	25mm
Outer Diameter, mm	28	32
Length, mm	61	70

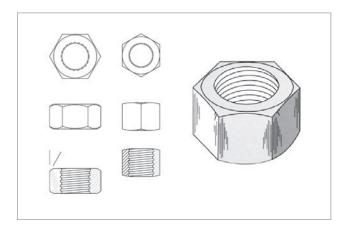




NUTS

Nuts

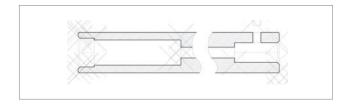
- 18 DIN 405 Drive Nut
- 20 DIN 405 Drive Nut
- 22 DIN 405 Drive Nut
- 25 DIN 405 Drive Nut
- Nuts can be delivered on request.



SPANNERS

Spanners

- SA-27F/22 m or 27M/22F
- SA-32F/22 m or 32M/22F
- SA-35F/22 m or 35M/22F
- Spanners can be delivered on request.



TORQUE INICATORS

Torque Indicators

- Torque indicators can be used on 16, 18, 20 and 25mm Anchor Bolts
- Torque indicators are installed between the nut and the washer. The collapsed torque indicator is an indication of a correctly installed anchor bolt.







